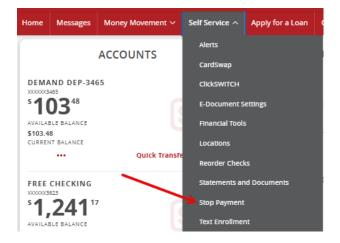
Fidelity Oklahoma Fidelity

1. To access Stop Payments, click on 'Self Service' then click on 'Stop Payment'.



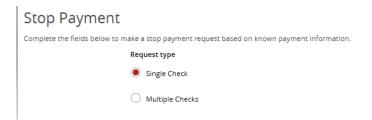
For Single Item Entry:

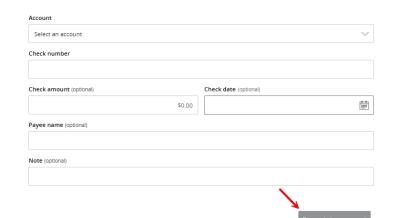
2. Select 'Single Check' to enter information for a single item.

3. Select the account from the dropdown.

4. Enter information about the item.

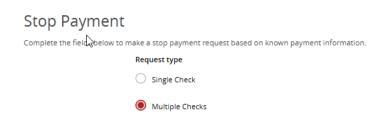
For further assistance, please call customer service: Fidelity Bank – 800.658.1637 Oklahoma Fidelity Bank – 800.757.0464



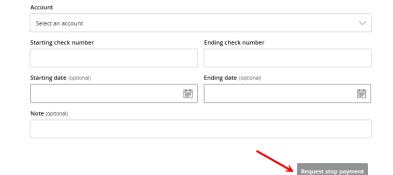


For Multi-Item Entry:

6. Select 'Multiple Checks' to enter information for multiple items.



- 7. Select the account from the dropdown.
- 8. Enter the information about the items.



9. Select 'Request Stop Payment'.